

# Key Reports to Evaluate Usage of Parallel Access Volumes

Scott Chapman

Enterprise Performance Strategies, Inc.

Scott.chapman@EPStrategies.com



# Contact, Copyright, and Trademarks



#### **Questions?**

Send email to <u>performance.questions@EPStrategies.com</u>, or visit our website at <u>https://www.epstrategies.com</u> or <u>http://www.pivotor.com</u>.

#### **Copyright Notice:**

© Enterprise Performance Strategies, Inc. All rights reserved. No part of this material may be reproduced, distributed, stored in a retrieval system, transmitted, displayed, published or broadcast in any form or by any means, electronic, mechanical, photocopy, recording, or otherwise, without the prior written permission of Enterprise Performance Strategies. To obtain written permission please contact Enterprise Performance Strategies, Inc. Contact information can be obtained by visiting http://www.epstrategies.com.

#### Trademarks:

Enterprise Performance Strategies, Inc. presentation materials contain trademarks and registered trademarks of several companies.

The following are trademarks of Enterprise Performance Strategies, Inc.: Health Check<sup>®</sup>, Reductions<sup>®</sup>, Pivotor<sup>®</sup>

The following are trademarks of the International Business Machines Corporation in the United States and/or other countries: IBM<sup>®</sup>, z/OS<sup>®</sup>, zSeries<sup>®</sup>, WebSphere<sup>®</sup>, CICS<sup>®</sup>, DB2<sup>®</sup>, S390<sup>®</sup>, WebSphere Application Server<sup>®</sup>, and many others.

Other trademarks and registered trademarks may exist in this presentation

## Abstract



 In this webinar Scott Chapman will walk through and explain several reports that will be useful when evaluating the usage of parallel access volumes (PAVs). The concepts and reasons for PAVs will be discussed; then, some key reports will be reviewed to help analyze the effectiveness of the usage of the PAVs in your z/OS I/O subsystem.

# EPS: We do z/OS performance...



Pivotor - Reporting and analysis software and services

- Not just reporting, but analysis-based reporting based on our expertise
- Education and instruction
  - We have taught our z/OS performance workshops all over the world
- Consulting
  - Performance war rooms: concentrated, highly productive group discussions and analysis

### Information

• We present around the world and participate in online forums

# z/OS Performance workshops available



### During these workshops you will be analyzing your own data!

- Essential z/OS Performance Tuning
  - March 20-24, 2023
- WLM Performance and Re-evaluating Goals
  October 2-6, 2023
- Parallel Sysplex and z/OS Performance Tuning
  May 2-3, 2023
- Also... please make sure you are signed up for our free monthly z/OS educational webinars! (email contact@epstrategies.com)



• The z/OS Performance Graphs you see here come from Pivotor™

 If you don't see them in your performance reporting tool, or you just want a free cursory performance review of your environment, let us know!

- We're always happy to process a day's worth of data and show you the results
- See also: <u>http://pivotor.com/cursoryReview.html</u>

### • We also have a free Pivotor offering available as well

- 1 System, SMF 70-72 only, 7 Day retention
- That still encompasses over 100 reports!

All Charts	(132 reports, 258 charts)
All charts	in this reportset.

- **Charts Warranting Investigation Due to Exception Counts** (2 reports, 6 charts, more details) Charts containing more than the threshold number of exceptions
- All Charts with Exceptions (2 reports, 8 charts, more details) Charts containing any number of exceptions
- Evaluating WLM Velocity Goals (4 reports, 35 charts, more details)

This playlist walks through several reports that will be useful in while conducting a WLM velocity goal and

www.epstrategies.com



## History: Why PAV?

# In the "old" days...



• Disks were SLEDs: Single, Large, Expensive Disk

- Have to wait for rotation, head movement, etc.
- Little or no cache
- Could only service 1 operation at a time
- Channels were ESCON (or bus & tag) and could only do 1 I/O at a time
- Lots of things single threaded
  - 1 UCB (Unit Control Block) per volser made sense
  - I/O requesters queue to get to UCB
  - IOSQ response time component is wait for UCB



## Today

• All disk is RAID (Redundant Array of Inexpensive Disk)

- Most "disk" is actually solid state
  - And may be able to service more than one operation simultaneously
- Cache is very much a thing
  - Definitely can service multiple operations simultaneously!
- Channels are FICON
  - Can do at least several operations simultaneously



ndisk min

D2SL-J20-63-1076



## Between then and now...



- As cache started to be introduced, a volume could potentially do more than one simultaneous operation
- But MVS still had limit of 1 UCB per volser
- Hence the idea of "phantom" UCBs was born: multiple UCBs representing a single volser
- Phantom UCBs was renamed Parallel Access Volumes
  - Multiple I/Os happening in parallel (simultaneously to the same volume)
- In the early days, ESCON's single active I/O was still a significant limit for many customers
  - FICON was introduced in 1998, but took some time to become prevalent

# DASD Response Time components

EPS

- Wait time = IOSQ + PEND
- Service time = CONN + DISC
- Response Time = Wait time + Service Time

### Response Time = IOSQ + PEND + DISCONNECT + CONNECT

- Today we're focused on IOSQ:
  - I/O Supervisor Queue time = UCB waiting to be dispatched by IOS

## Evolution of PAVs

• Static (1998?)

• Defined in IO Gen – specify some number of aliases for each base address

• Dynamic (1999)

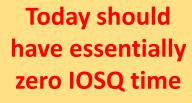
- Enabled in WLM Policy
- Dynamic Alias Tuning = Yes
- WLM moves PAVs to where they're needed (eventually, maybe)

### • HyperPAV (2006)

- Enabled in IECIOSxx
- HYPERPAV=YES
- Assign an alias from the LCU for each I/O

### • SuperPAV (2016)

- Enabled in IECIOSxx
- HYPERPAV=XPAV
- Borrow aliases from other LCUs if need be
- Should eliminate virtually all IOSQ



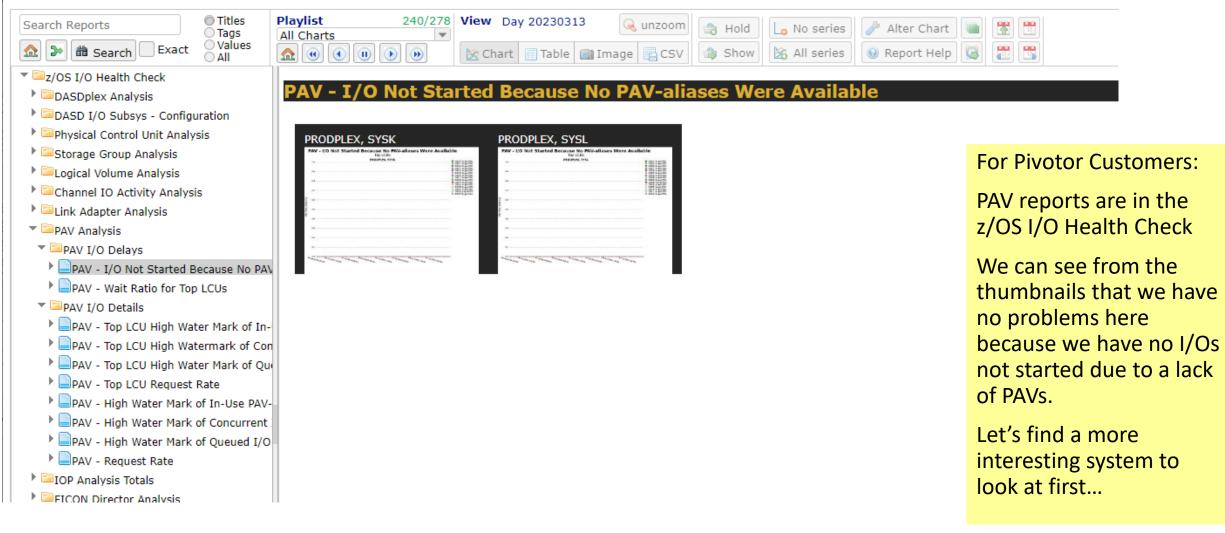


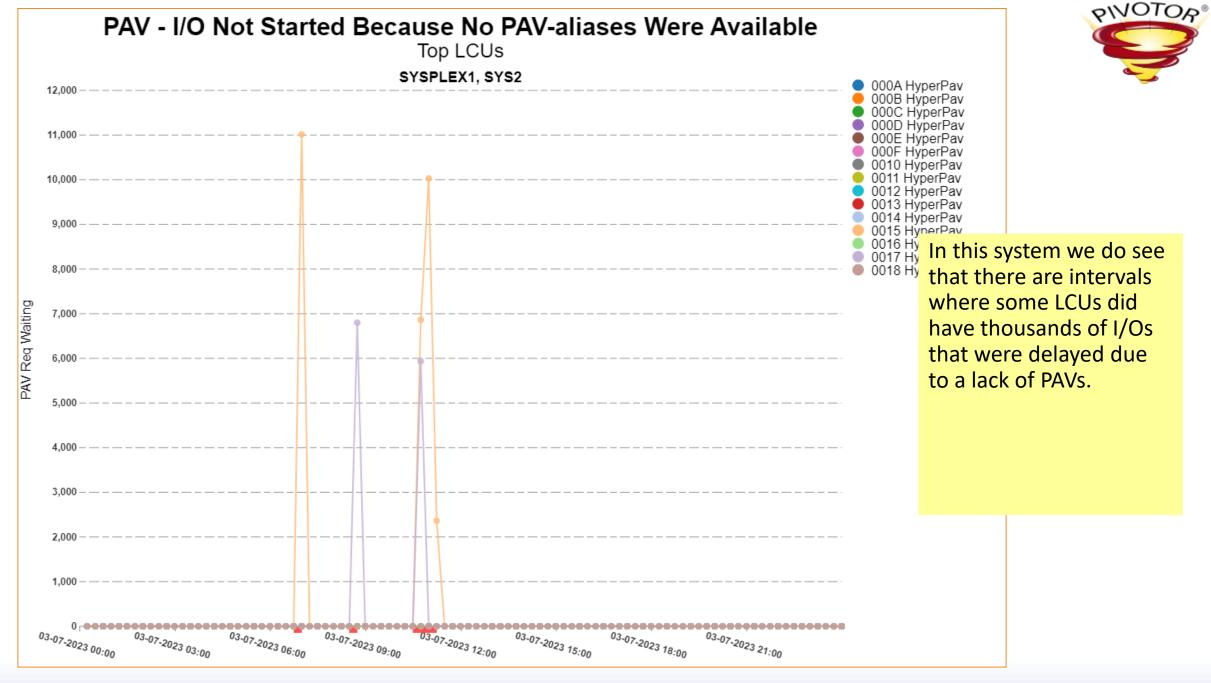


# Reports/metrics to consider

You shouldn't have a problem today... but do you?



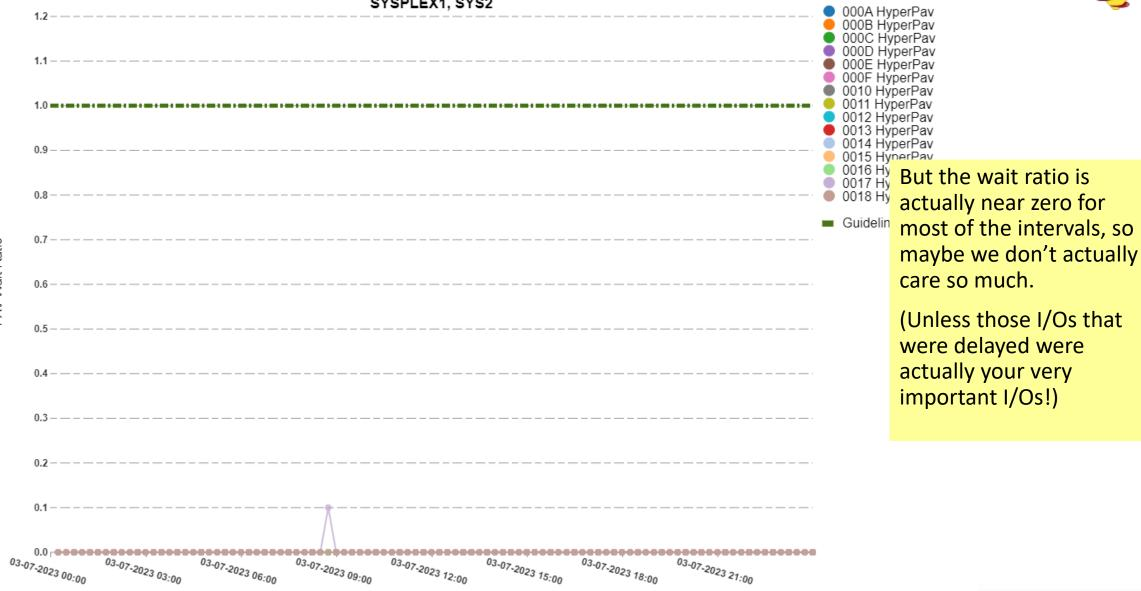


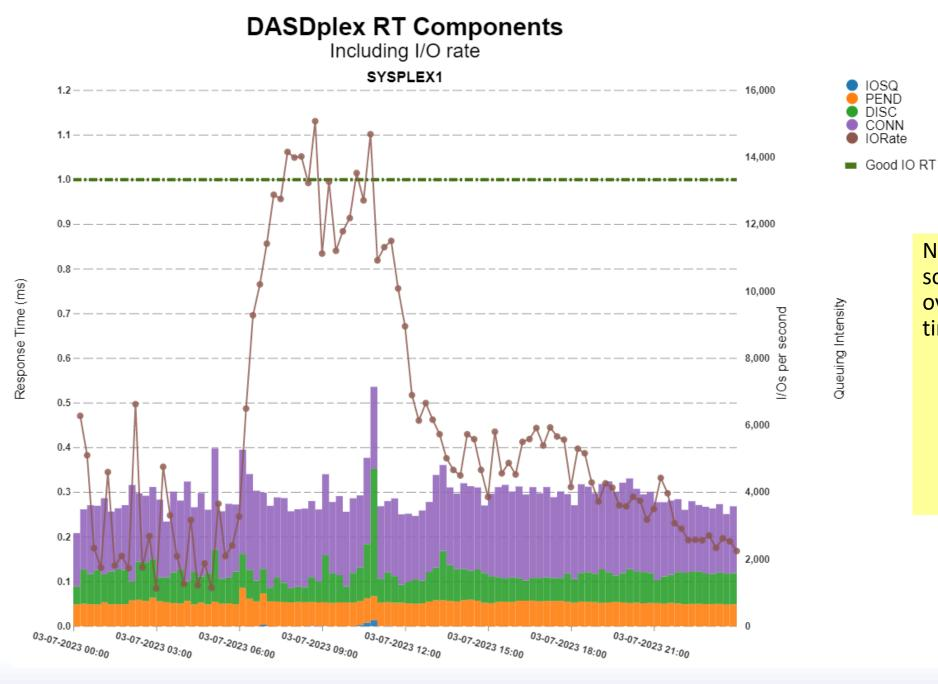




PAV - Wait Ratio for Top LCUs (Delayed I/Os Due to No PAV-alias to Number of PAV Requests)

SYSPLEX1, SYS2

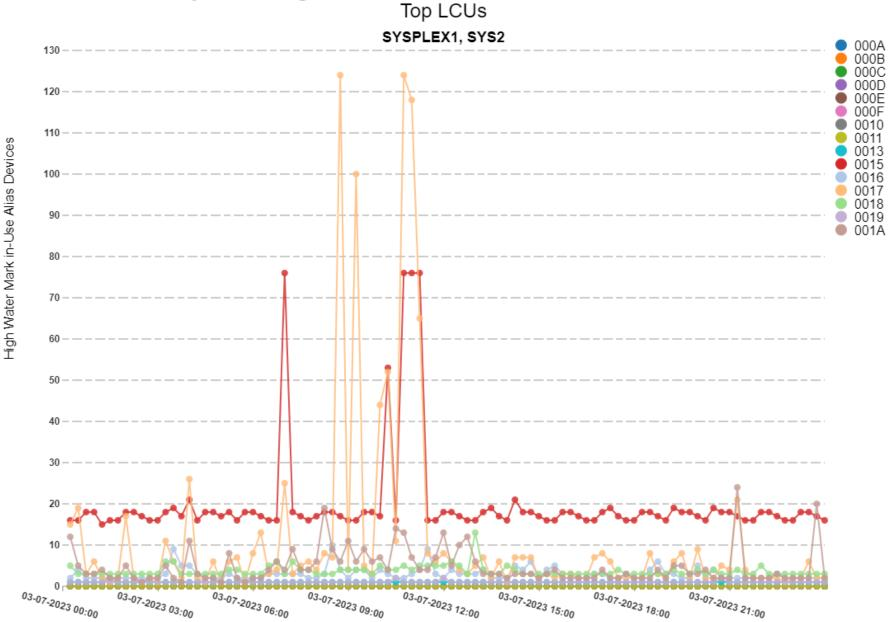




RIVOTOR

Note that we do see some IOSQ time in the overall DASD response time.

© Enterprise Performance Strategies



#### PAV - Top LCU High Water Mark of In-Use PAV-alias Devices

© Enterprise Performance Strategies

defined to one or more of the LCUs? (The plateau there implies it very well may be.)

This shows the high

PAV aliases by LCU.

is are you hitting the max number of PAVs

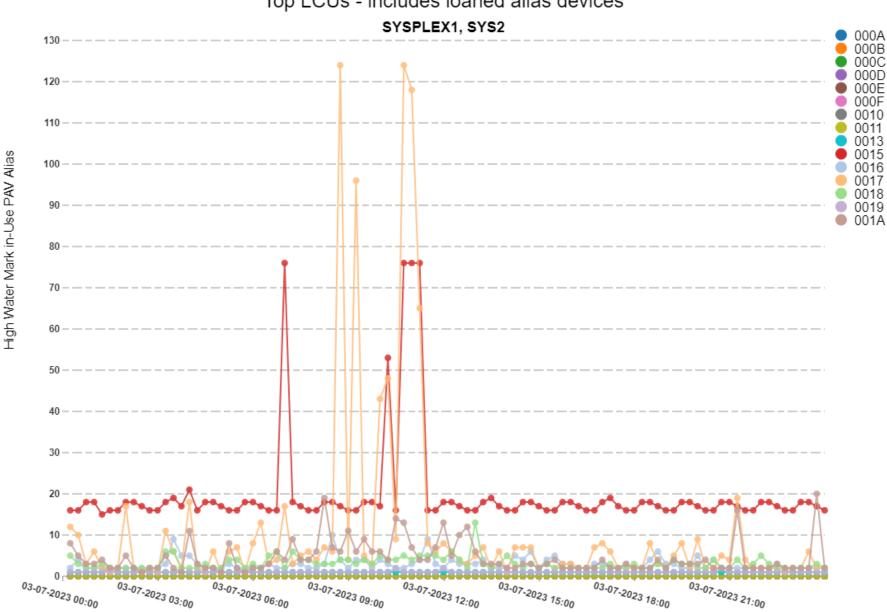
water mark of the in-use

What's interesting here

#### 18



1

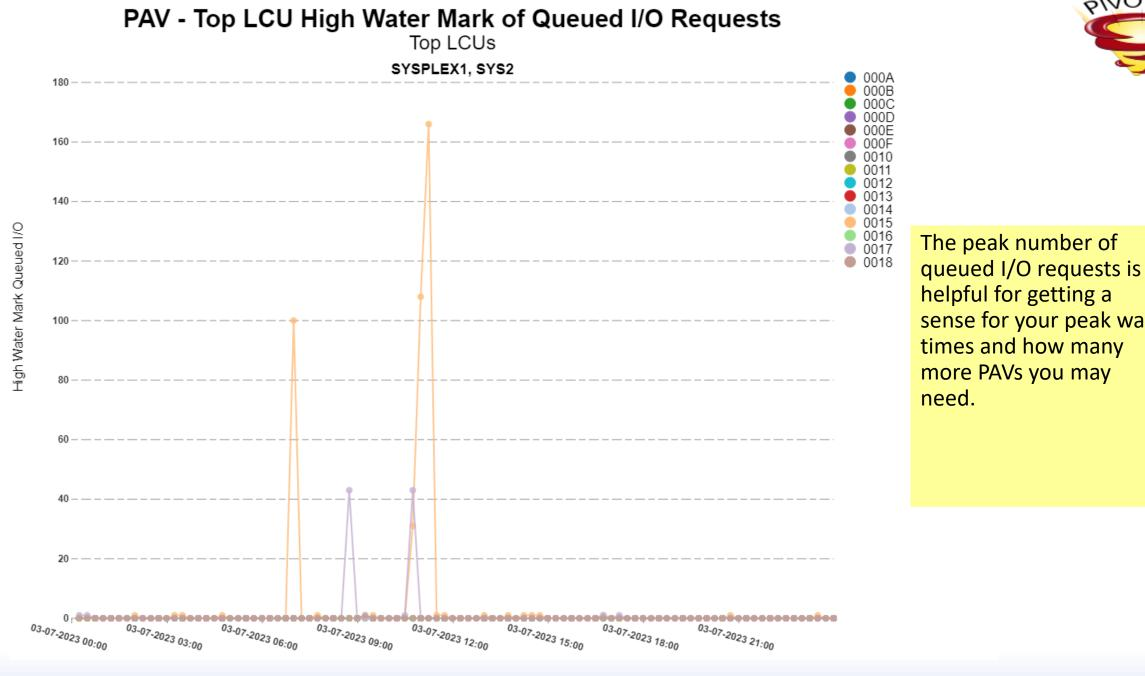


#### PAV - Top LCU High Watermark of Concurrent In-Use aliases for One Base

Top LCUs - includes loaned alias devices

This view includes "loaned" aliases from other LCUs. If you have SuperPAV enabled, these numbers will quite possibly/probably be larger than the numbers on the previous report. That would be goodness.





PNOTOR®

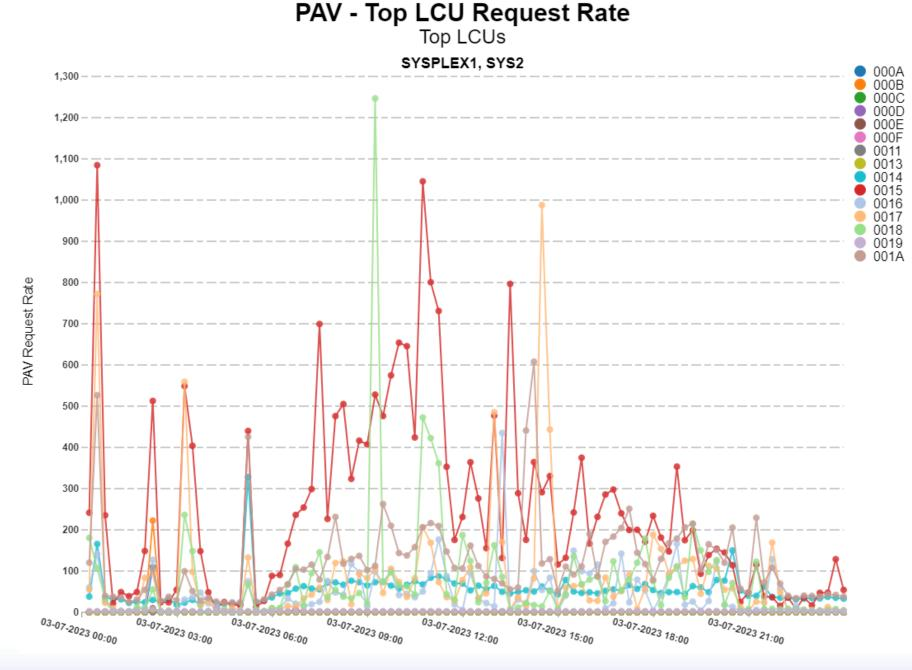
The peak number of

helpful for getting a

more PAVs you may

need.

sense for your peak wait

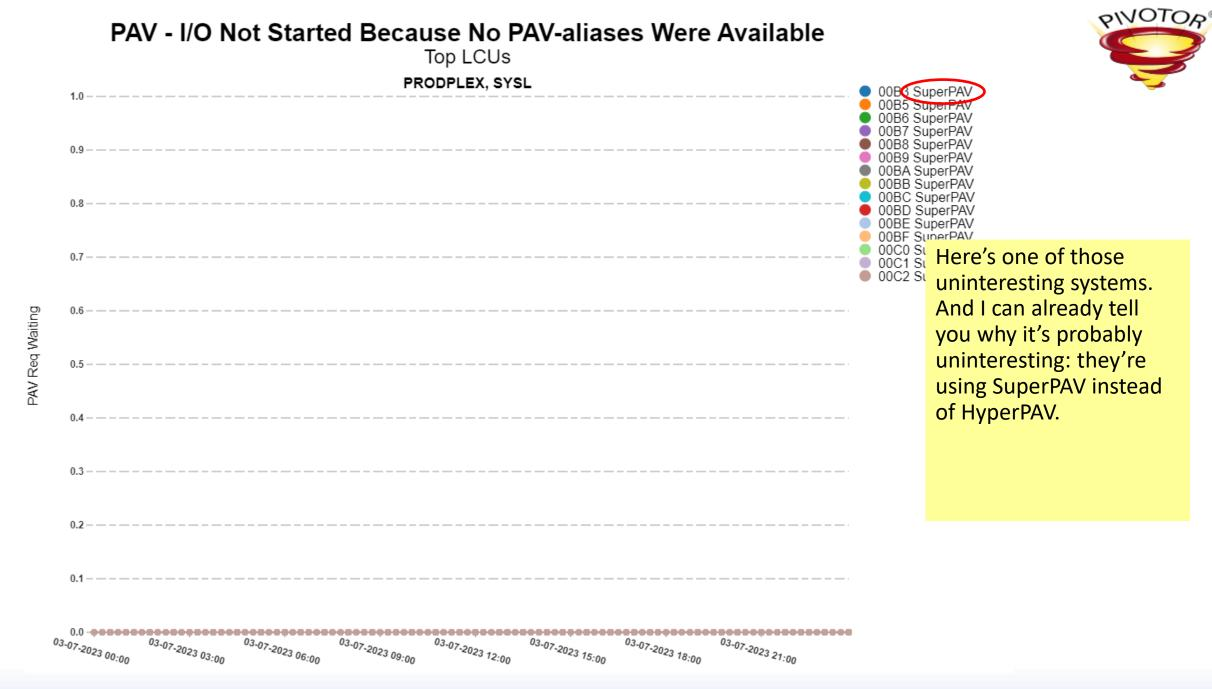


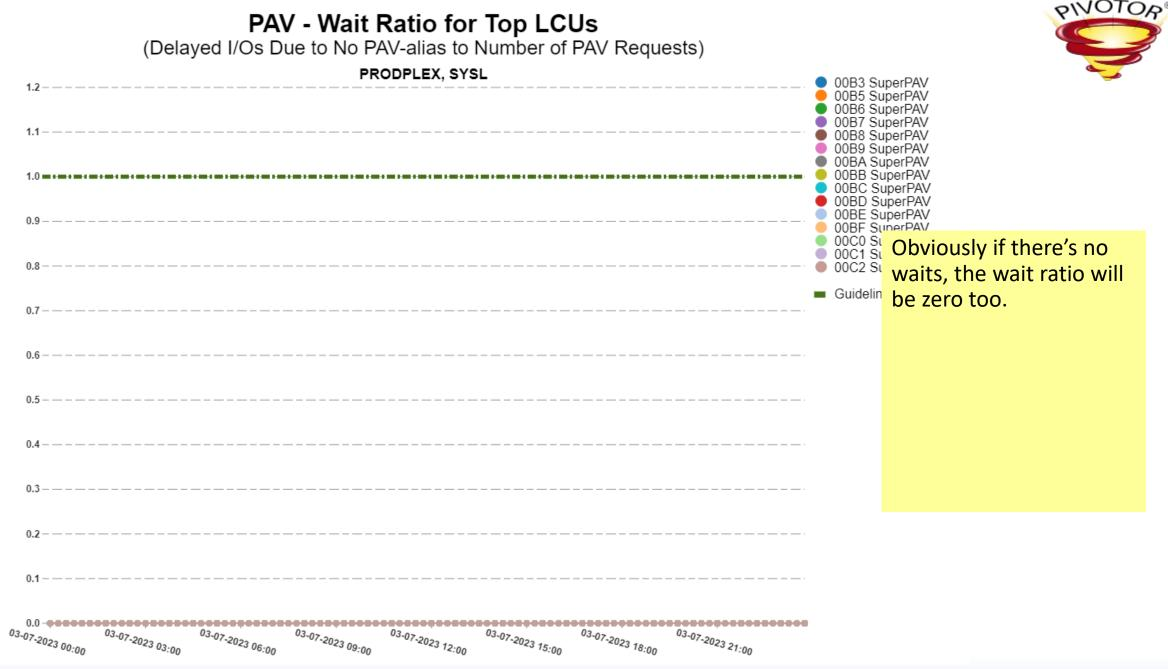
RIVOTOR

This is the rate of I/Os being done by the top LCUs. Note that there's not necessarily a correlation between I/O rate and PAV waits. (Although in this case LCU 0015 is one of the busiest LCUs and sees the most PAV waits too.)



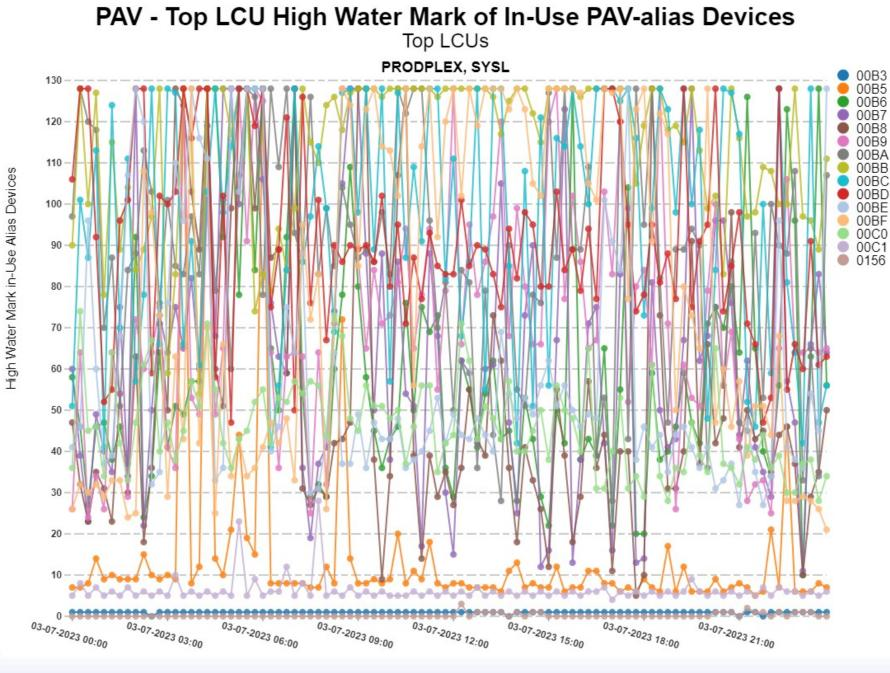
## What does a more optimal situation look like?





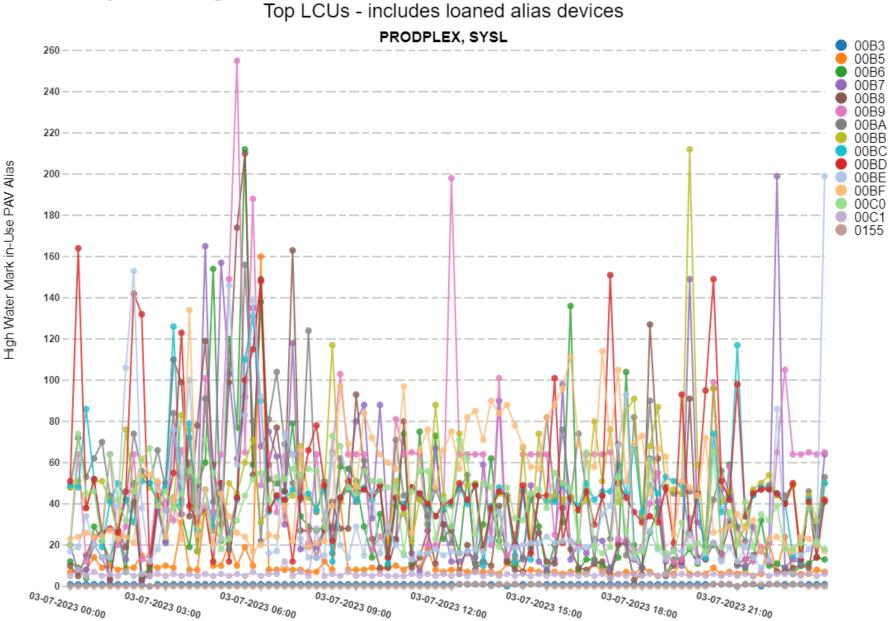
PAV Wait Ratio

www.epstrategies.com



RINOTOR

Here we see that it appears that they probably have 128 PAVs per LCU. At least they have that many for some LCUs.

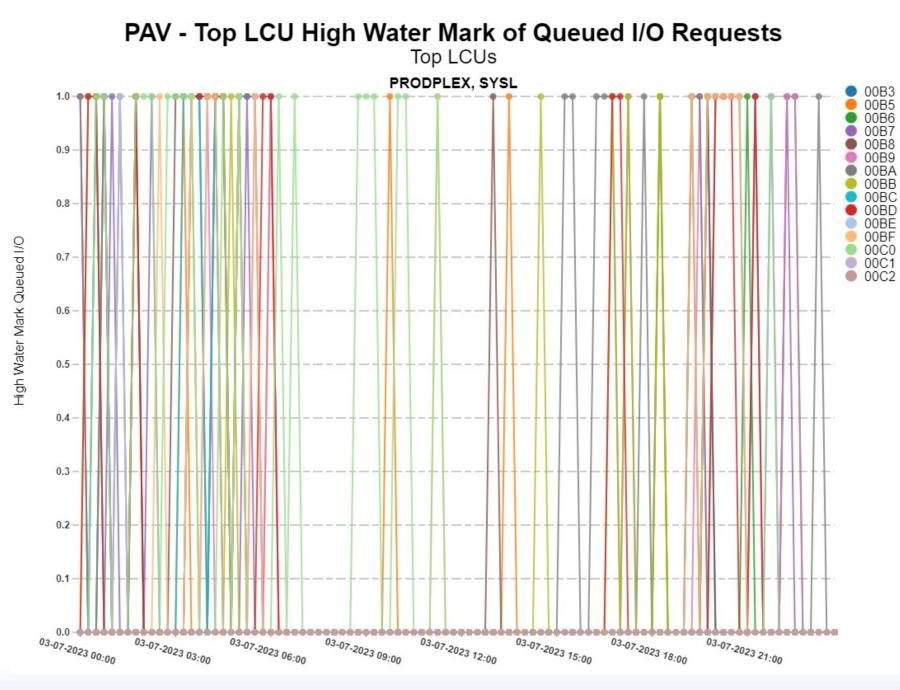


Here now we see the benefit of SuperPAV and we even see that one LCU had a volume that hit the max of 255 aliases for a single base address at one point in time. So despite having 128 aliases/LCU, they probably need them. I'd keep half an eye on this to make sure it doesn't become a problem.

#### PAV - Top LCU High Watermark of Concurrent In-Use aliases for One Base

© Enterprise Performance Strategies

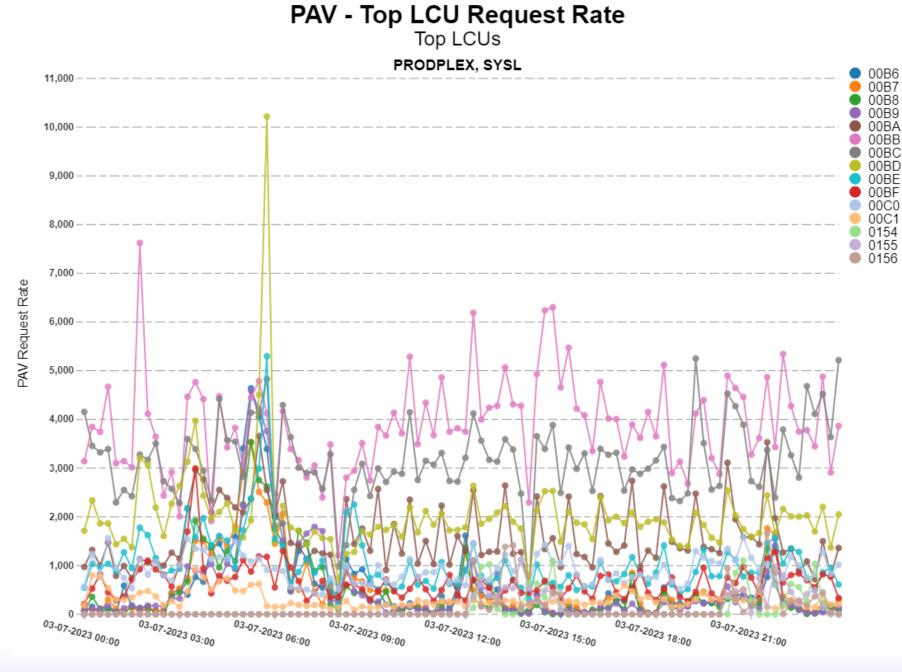




PINOTOR

I'm not sure why with SuperPAV we still often see this HWM showing 1, but it's fairly common. I wonder if there may be an OBOB somewhere in the RMF code that captures this.

© Enterprise Performance Strategies



PINOTOR

Here we can see that this system is doing a whole lot more I/O than the previous system and still has zero IOSQ time thanks to SuperPAV.



# What to do with an "opportunity"

Perfection isn't necessary, but what if you're well short of it?

# So you still have IOSQ time...



### • First, check HYPERPAV=XPAV in IOSQ

- Very common for people to have missed changing from HYPERPAV=YES
- If you've replaced your DASD in the last several years it almost certainly supports it
  - But as always, if you're not sure check with your vendor...

• If you still have a problem, you may have an overly busy subset of LCUs

- Increasing the PAVs per LCU during the next opportunity may be a good idea
- May want to consider rebalancing I/O across the LCU groups
- Or... avoid doing the I/O altogether!
  - Can you use memory to avoid I/O
  - Avoiding I/O will also improve performance and may even reduce CPU consumption

# Summary



- PAVs are good
- SuperPAV is best!
  - Use them if you have them, and you almost certainly do

• If you have I/Os delayed for PAVs look for how much delay you're suffering

- Some tiny amount of delayed I/Os may be ok
- But it's hard to know whether the delayed I/Os are important or not!
- In *most* cases, SuperPAVs can eliminate need to for rebalancing I/O across LCUs
  - But does depend a lot on the I/O patterns

## Questions??